

Location of the Neutron Dripline at Fluorine and Neon

How does mass formula predict the dripline?

$$E = mc^2$$

separation energy:

$$S_n = B(A, Z) - B(A - 1, Z)$$

when $S_n, S_{2n} > 0$, the nucleus is bound.

How to test the accuracy of the model ?

- the accuracy in predicting the dripline
- the root-mean-square deviation of mass or S_n

rms =
$$\left[\frac{1}{n}\sum_{i=1}^{n} \left(M_{exp}^{i} - M_{th}^{i}\right)^{2}\right]^{\frac{1}{2}}$$

Finite Range Droplet Model (FRDM) 1984-2012

$E(Z,N{\rm , shape })=E_{\rm mac}\left(Z,N{\rm , shape }\right)+E_{\rm s+p}(Z,N{\rm , shape })$

E_{mac} :macroscopic term, the droplet part.

liquid drop model includes Volume term, Surface term, Asymmetry term, Pairing term, Coulomb term.

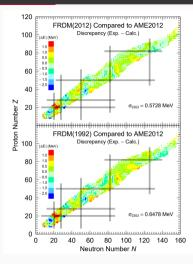
Similarity between a liquid drop and a nucleus:

- The nuclear mass density is a constant throughout the volumn, and drops to zero near the boundary surface.
- Each nucleon inside the nucleus interacts strongly with its nearest neighbouring nucleons, like molecules do in a liquid.
- · Both liquid drop and nucleus show surface tension effect.

add an exponential term $E_{exp} = -CAe^{-\gamma A^{1/3}}\overline{\varepsilon}$ to improve compressibility effect. minimize $\overline{\delta}$ and $\overline{\varepsilon}$ to get the parameters.

 $E_{\rm s+p}{\rm :shell}$ and pairing correction. use folded Yukawa single potential and Nilsson-Strutinsky method.

Results



KTUY: a spherical basis model

 $M(Z,N) = M_{\rm gross}\left(Z,N\right) + M_{\rm eo}\left(Z,N\right) + M_{\rm shell}\left(Z,N\right)$

 $M_{\rm gross}\left(Z,N
ight)$: gross term, include volumn, surface, wigner, asymmetry, coulomb term.

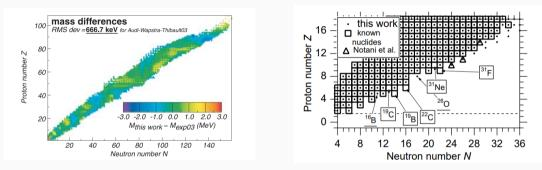
$M_{eo}\left(Z,N ight)$:even-odd term

 $M_{\text{shell}}(Z, N)$:Consider deformation the basis of spherical nucleus.

- · start from single-particle potentials, add them to get crude energy
- modify crude energy: BCS pairing
- · refined spherical shell energy :apply phenomenological reduction to these modified shell energy
- the final shell energy(for deformed nucleus):mix refined spherical shell energies in a suitable way

Koura, H.; Uno, M.; Tachibana, T.; Yamada, M. Nuclear Mass Formula with Shell Energies Calculated by a New Method. Nucl. Phys. A 2000, 674 (1–2), 47–

Results

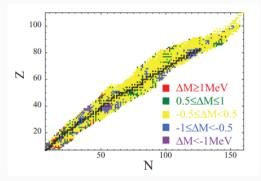


Koura, H.; Tachibana, T.; Uno, M.; Yamada, M. Nuclidic Mass Formula on a Spherical Basis with an Improved Even-Odd Term. Prog. Theor. Phys. 2005,

113 (2), 305–325.

Hartree–Fock–Bogoliubov Model

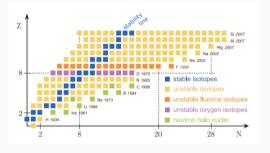
use skyrme forces and pair force; add phenomenological Wigner terms; use HFB method to calculate. rms=0.500MeV



Goriely, S.; Chamel, N.; Pearson, J. M. Hartree-Fock-Bogoliubov Nuclear Mass Model with 0.50 MeV Accuracy Based on Standard Forms of Skyrme and

Pairing Functionals. Phys. Rev. C 2013, 88 (6), 061302.

Microscopic mass predictions by large scale shell model



shell model : nuclear properties can be described in terms of neutron and proton coordinates and in these coordinates the nuclear Hamiltonian contains at most two body interactions. introduce three-body forces: the heaviest oxygen isotope ^{24}O .

Otsuka, T.; Suzuki, T.; Holt, J. D.; Schwenk, A.; Akaishi, Y. Three-Body Forces and the Limit of Oxygen Isotopes. Phys. Rev. Lett. 2010, 105 (3), 032501